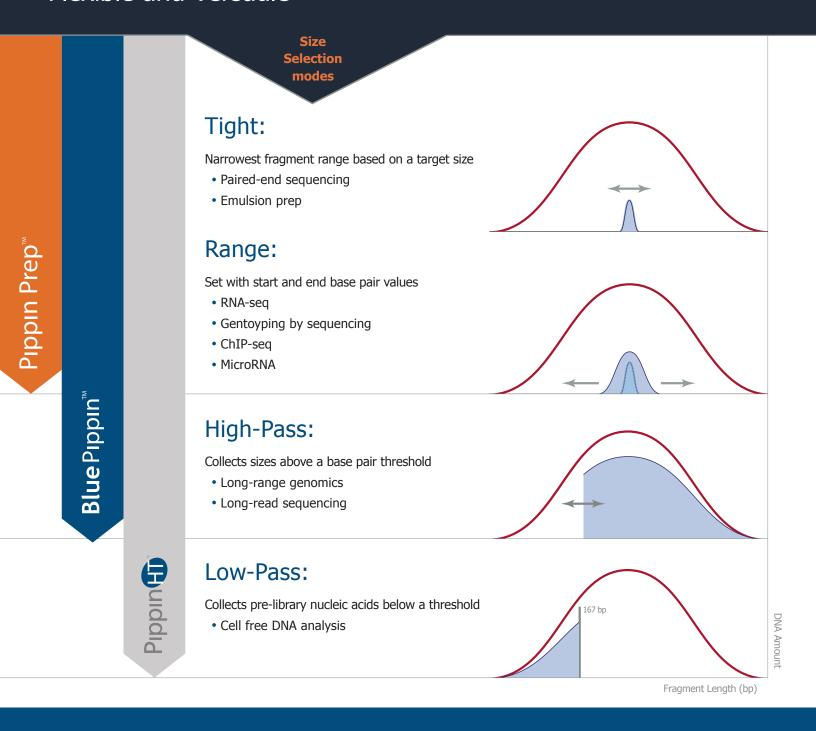
Pippin Automated DNA Size Selection



Sage science

Flexible and Versatile



Unlike any other method, automated DNA size selection allows users to select the optimal median fragment size, or adjust the base-pair range of selection. For any NGS platform, and particularly for multi-platform labs, the Pippin system's flexibility streamlines workflows and improves data quality.



For Short-Read Sequencing...

Key Applications and Benefits

Paired-end Sequencing

Narrow size distributions improve assembly

RNA-seq

Removes adapter dimers from libraries

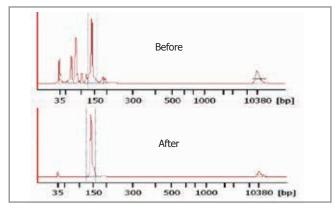
ddRAD-seq

Precisely collects fragments generated between restriction sites

ChIP-seq

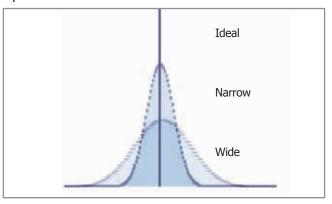
Improves identification of binding sites

Remove Dimers and Unwanted Artifacts



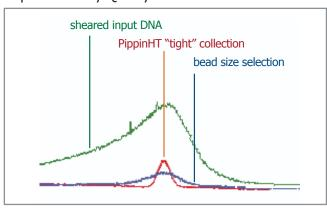
Using a PippinHT, unwanted artifacts can be removed from microRNA libraries using a range setting. 24 samples can be processed with a 30 minute run time.

Optimize Size Selection for NGS Platforms



Smaller DNA fragments will preferentially copy when amplified. This can create bias during clustering or emulsion preps. The presence of larger fragments can also lead to sequencing inefficiencies.

Improve Library Quality

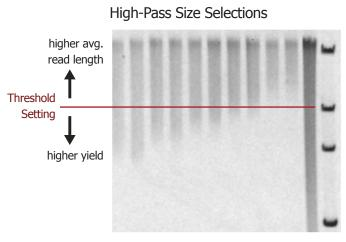


Bead-based size selection produces a signicantly wider size distribution than Pippin. The product yield with beads is lower than Pippin, and the fragment range is not easily optimized.

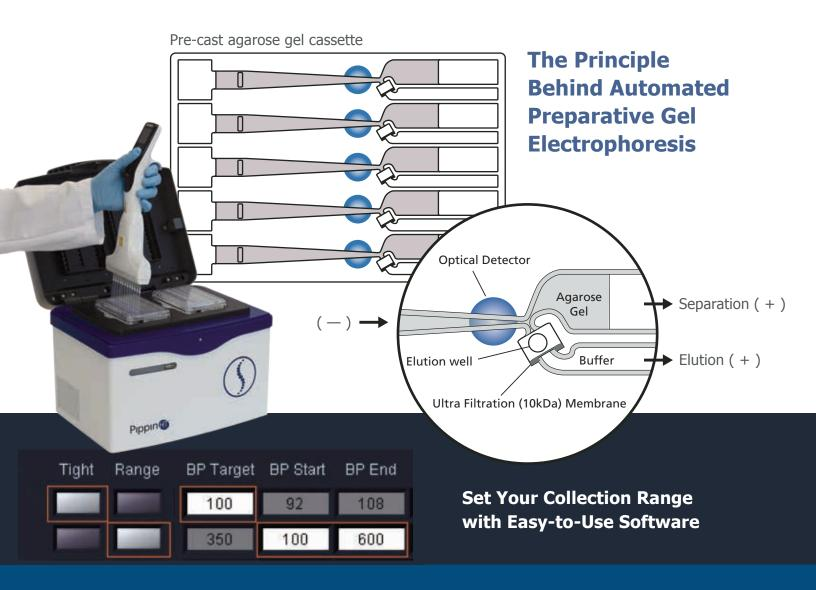
...And Long-Range Genomics

Pulsed-field enabled BluePippin and PippinHT systems are standard equipment for working with high molecular weight DNA.

- Single Molecule Sequencing
- Nanopore Sequencing
- Droplet Barcode Sequencing



High-pass removal of smaller DNA lets 3rd-gen sequencers focus on the longest fragments.



Selection Chart	Pippin Prep	BluePippin	PippinHT
Max. DNA input	5 μg	5 μg	1.5 μg
Max. Sample Capacity	5	5	24
Pulsed-Field	No	Yes	Yes
Run Times (100 bp - 1.5 kb)	50-90 min	50-90 min*	25-45 min*
Size Selection Range	100 bp - 1.5 kb	100 bp - 50 kb	100 bp - 1.5 kb
High-Pass Size Filtering	No	Yes	Yes
Low-Pass Size Filtering	No	No	Yes
Specifications*			
Accuracy	> 93%	* Pulsed-field protocols for HMW size selection may require up to several hours. Inquire at info@sagescience.com for run times and performance specifications.	
Reproducibility	> 92%		
Min. Size Distribution as CV	8%		
Recovery	50-80%		



www.sagescience.com info@sagescience.com @SageSci